

SPRING is COMING

Redemption Process

MADE FOR **GAMERS** & **CREATORS**





First step: Register your Product

Step 1 : Register/Login to MSI Member Center



msi

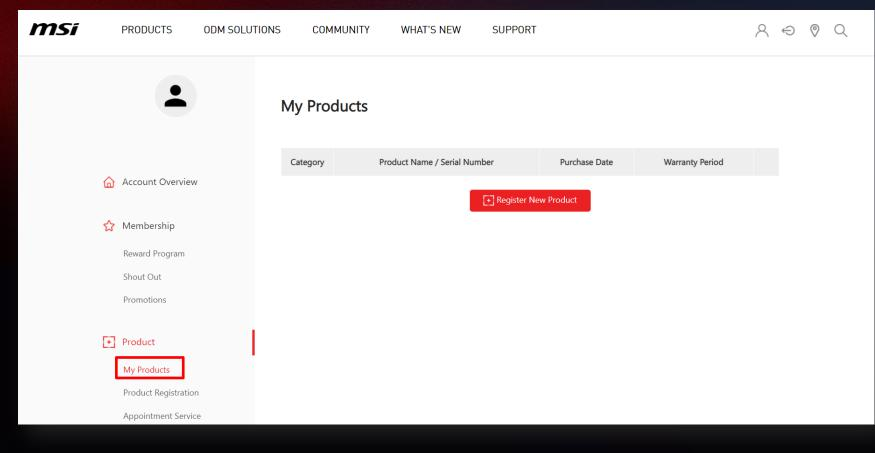
PRODUCTS

YO?	
Can the	

	ecting and protecting your privacy. re will help us provide you with better service.
Items marked with	are required for application
Email *	
Password *	Confirm Password *
First Name *	Last Name
Region / Location *	Contact Number
Select	*
Subscribe Latest Information Please check the box on the newsletter you want to subscribe, By Clicking. I have read and agree to the MSI Privacy Policies	and press [Send] to confirm.
MSI Reward Program By clicking, I agree to the MSI Reward Program Terms and conc	
Become a member today to earn points, get exclusive offers, sy Learn more about the benefits of the <u>MSI Reward Program</u> .	ecial VIP event invites and more!
I acknowledge and agree to MSI Privacy Policy *	
Captcha*	
CReformat	

Step 2: Go to product registration page



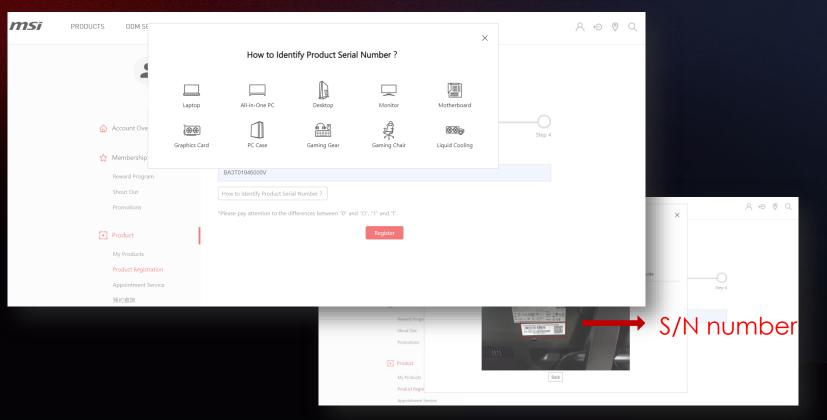


Step 3 : register a new product

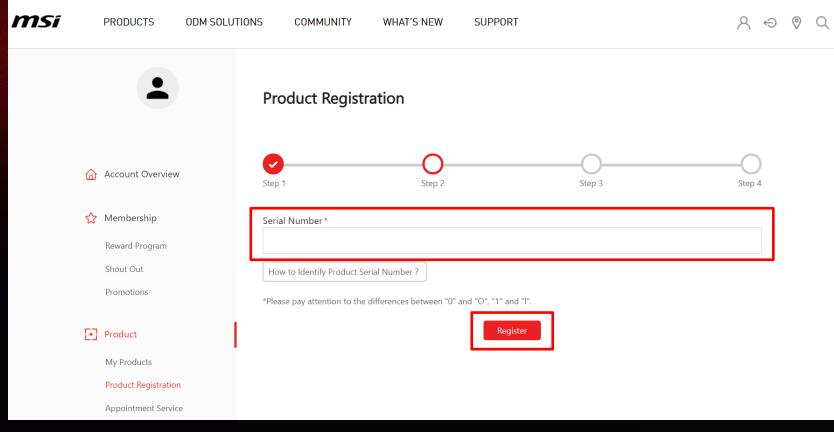


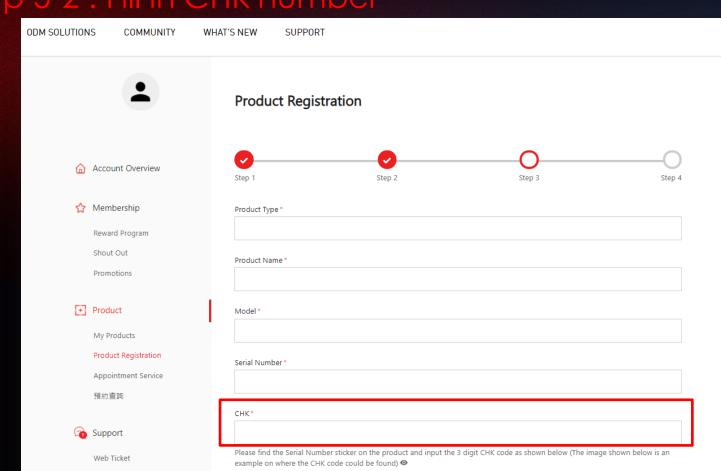
<i>msi</i>	PRODUCTS ODM SOLUTIONS	COMMUNITY WHAT'S NEW SUPPORT		$\land \ominus \oslash \land$
	•	My Products		
		Category Product Name / Serial Number	Purchase Date Warranty Period	
	Account Overview	[+] Regis	ster New Product	
	🟠 Membership			
	Reward Program			
	Shout Out			
	Promotions			
	+ Product	1		
	My Products			
	Product Registration			
	Appointment Service			
	預約查詢			

Step 4 : Click on the product to learn how to identify the S/N number



Step 5-1 : Fill in S/N number



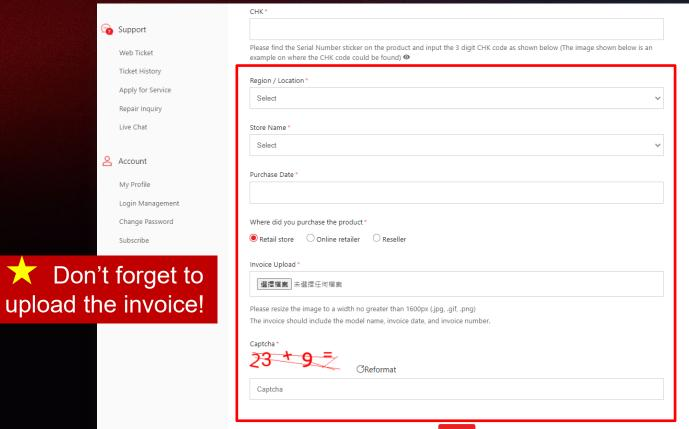


Step 5-2 : Fill in CHK number



Step 5-3: Complete the product registration form

8



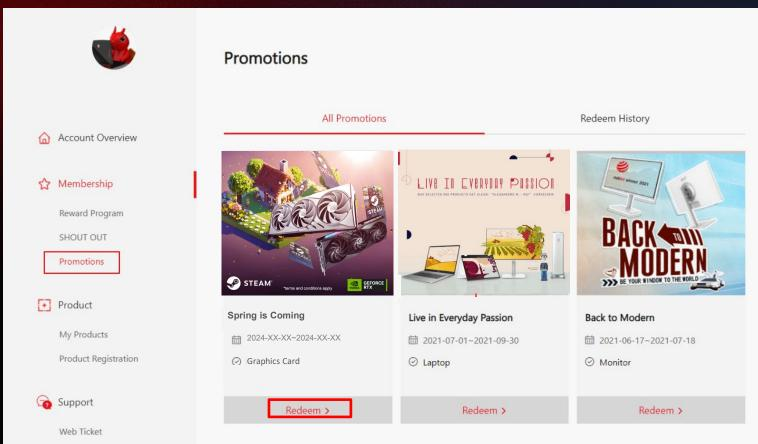




Second step: Redeem eligible promotion

Step 6-1: Go to "Promotions" and click redeem





Step 6 -2: Upload product S/N photo, fill in the required information and click Next

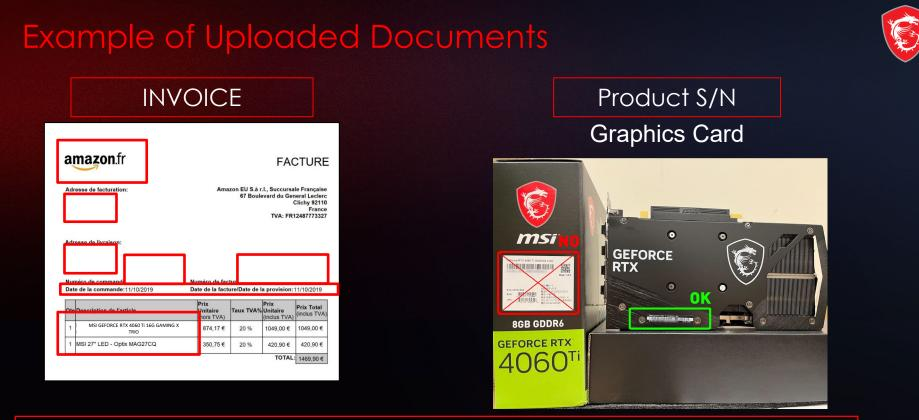


<complex-block></complex-block>	PRODUCTS ODM SOLUTIONS	PRODUCTS ODM SOLUTIONS COMMUNITY WHAT'S NEW SU	PPORT	8 @ @ Q
		jamie		
w) Produces workstame workstame <t< th=""><th>Account Overview Membership Membership Mever Program Shout Out Promotions</th><th>And the second Dennises</th><th>Transfer heid: 2024-soor - 2024-soor 2024-soor Transfer date 2024-soor 2024</th><th></th></t<>	Account Overview Membership Membership Mever Program Shout Out Promotions	And the second Dennises	Transfer heid: 2024-soor - 2024-soor 2024-soor Transfer date 2024-soor 2024	
With Hat: INCOME Demmary Demmary Demmark Demmark High History Recipient information Line Chail Recipient information Account Recipient information My Institu Les Hanes* Gay Management Les Hanes* Gay Management Les Hanes* Gay Management Les Hanes* Garders* Conter*	My Products Product Registration	My Products Product Registration	Yege Tedem Guice	
Name Recipient Information Functional Functional Actional Functional Approxition East Name Cogne Descond Functional States Proceed / Alignes Cogne	Web Ticker	Web Ticket O 2023-06-25 Germany	MSI GETOROF PTX 4000 505	_
Account Add heree * Charge Present Charge Present Charge Present Charge Present Charge Present Chy State Present Adges	Repair History	Repair History Recipient Information		
Subscribe Adams - Day Stats Provide Adams	My Profile Legin Management	Account My hofic Leat Name * Login Management		
		Zipcode* Subscribe		
			State / Province / Region	
Apathyned / Balding Uzill / Poor Constit: Winnie * 061125406739		Contact Number*		
Nore		Note		

Step 7-1: Check the information you filled, and click "Redeem"



	٢	Promotion Redeem Confirm
		Redeem Products
6	Account Overview	Product Type
숪	Membership	Product Name
	Reward Program (OL)	
	Reward Program	Serial Number MS 6
	Shout Out	
	Promotions	Purchase Date
Ð	Product	Purchased Region / Location
	My Products	
	Product Registration	Proof of purchase Check File
	Online Store	
6	Support	Product Barcode
	Web Ticket	
	Ticket History	GAN BOOK HANN ITD
	Apply for Service	and the second second
	Repair History	une and a second s
	Live Chat	
۵	Account	Recipient Information
	My Profile	First Name*
	Login Management	Last Name*
	Change Password	
	Subscribe	Zipcole * 123456
		Address '
		test city
		test state
		test address test address2
		Contact Number * 09123456789
		Note
		Captcha
		14 + 5 CReformat
		Redeem



*Please make sure you have uploaded 2 items:

- 1. Invoice/Purchase Proof: 1. Channel Name 2. Purchase Date 3. Purchase Model Name
- 2. S/N number on the product, not on the package (show like upper example)

Step 7-2: Wait for the feedback from MSI Customer Service

<i>msi</i>	PRODUCTS	ODM SOLUTIONS	COMMUNITY	WHAT'S NEW	SUPPORT			$\mathcal{A} \mathrel{\Leftrightarrow} \mathbb{Q} \mathrel{\triangleleft} \mathcal{A}$	
		٩	Messag	je					
	û Ac	count Overview	checked by Thank you t	st has been successfi our staff and might ta for your patience.	take up to 7 ~ 14 working da	ays.	n mind that all applications are rash, Deleted Items, or Archive		
	☆ M	embership	folder.		, , p	·····, ····, ·	,		
	Re	ward Program							
	Sh	out Out			Back to Promotion	Redeem History			
	Pr	omotions							

*Keep in mind that all applications might take up to 7 – 14 working days to be verified.



Check your redemption status

Step 8: Select "Promotions" to check the review status

Promotions All Promotions Redeem History Account Overview Redeem Date Product Name / Serial Number Promotion Status Name Membership 5.7 Reward Program (OL) Redeem qualification under Spring is MSI GEFORCE RTX 4060Ti 16G GAMING 2024-XX-XX COMING reviewing X TRIO **Reward Program** Shout Out Promotions



How to re-upload requested documents?

Failure redemption step 1: If receive the notifications in your mailbox



Dear Customer,

Thanks for your application,

Sorry to inform you that your redemption have some missing purchase proof.

Please go to product page and re-upload your purchase proof and promotion page re-redeem again. Thank you.

https://account.msi.com/login?ref=service

Reason : Please provide the invoice with your product name on it, thanks.

Sincerely,

MSI customer service

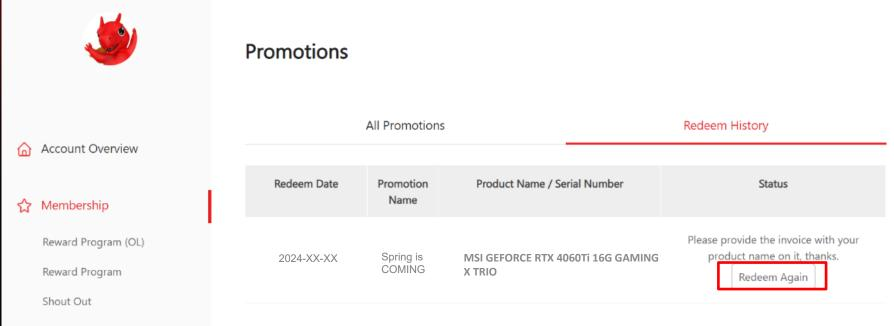




Reasons for fail redemption

Fail redemption step 2: Then go to My Product: click relative promotion





Promotions

Fail redemption step 3: Fill in the required information and click "Redeem"



MS í	PRODUCTS ODM SOLUTIO	ONS COMMUNITY	WHAT'S NEW SUPP	PORT		8 (0 Q
	۷	Promotion F	Redeem Ask again				
		Redeem Product	5				
6	Account Overview	Purchase Date	Purchased Region / Location	Category	Product Name / Serial Number	Upload	
☆	Membership Reward Program (OL)	2024-XX-XX			MSI GEFORCE RTX 4060Ti 16G GAMING X TRIO	Upload	
	Reward Program						
	Shout Out	Recipient Inform	ation				
	Promotions	First Name *					
	Product						
	My Products	Last Name *					
	Product Registration						
	Online Store	Zipcode*					
6	Support	123456					
	Web Ticket	Address *					
	Ticket History	test city		test st	tate		
	Apply for Service	test address, test ad	idress2, test address2				
	Repair History Live Chat	test address2					
		Contact Number*					
8	Account	09123456789					
	My Profile	Note					
	Login Management Change Password						
	Subscribe						
		Captcha					
		27 + 5	CReformat				
			Re	edeem Car	ncel		

Redeem Complete



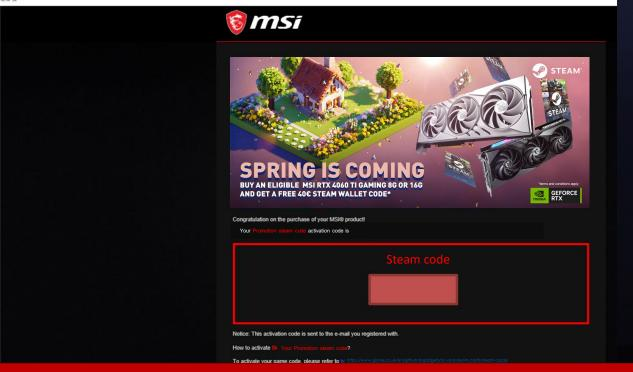
msi	PRODUCTS	ODM SOLUTIONS	COMMUNITY	WHAT'S NEW	SUPPORT			۸ (Ə (?	Q
		٢	Messa	ge						
	🙆 Ac	count Overview	checked by Thank you	st has been success our staff and might for your patience.	take up to 7 ~ 14 working day	r process, please keep in mind rs. eck in the Spam, Junk, Trash, I				
	☆ M	embership	folder.		your moox, please kindly on	tok in the opani, sunk, frash, t	Selected items, of Arenive			
	Re	ward Program								
	Sh	out Out			Back to Promotion	Redeem History				
	Pro	omotions								



How to get the prize?

Step 9-1 : Check your prize via your mailbox

[No Reply] MSI Redeem Notice - Success 🕨 👳 🖽



Agree to the Event Terms and Conditions to complete product registration and await MSI review. If MSI determines You meet all eligibility criteria, the game code(s) (see below) will be sent to Your registered email address. Verification may take up to **14** business days.



MADE FOR **GAMERS** & **CREATORS**







