



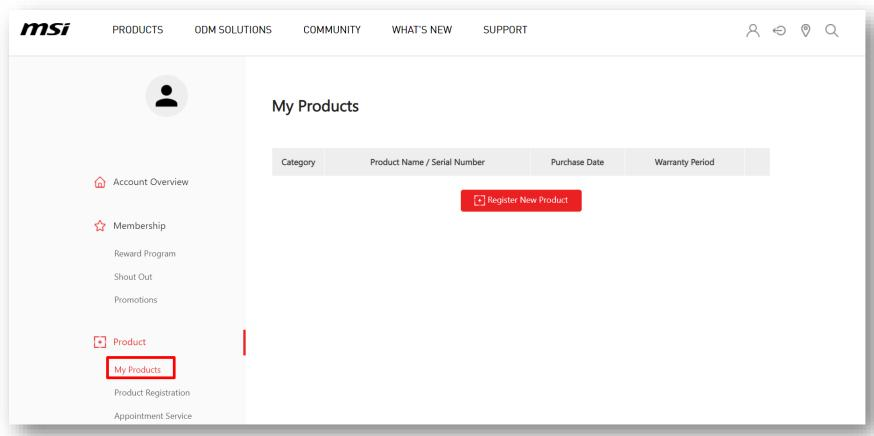
Step 1: Register/Login to MSI Member Center



msi	PRODUCTS	ODM SOLUTIONS	COMMUNITY	WHAT'S NEW	SUPPORT				A Ø Q	
	Sign Up									
		MSI is committed to respecting and protecting your privacy. The information you are providing here will help us provide you with better service. Items marked with * are required for application								
						Email *				
						Password *	Confirm Password *			
						First Name *	Last Name			
						Region / Location *	Contact Number			
						Select Subscribe Latest Information				
						Please check the box on the newdeter you want to subscribe, and By Clicking. I have read and agree to the MSI Privacy Policies MSI Reward Program By clicking. I agree to the MSI Reward Program Terms and condition Become a member today to earn points, get exclusive offers, specia Learn more about the benefit or the MSI Reward Policy.				
						I acknowledge and agree to MSI Privacy Policy *				
	24 + 2 = OReformat									
						Sign Up >	Cancel >			

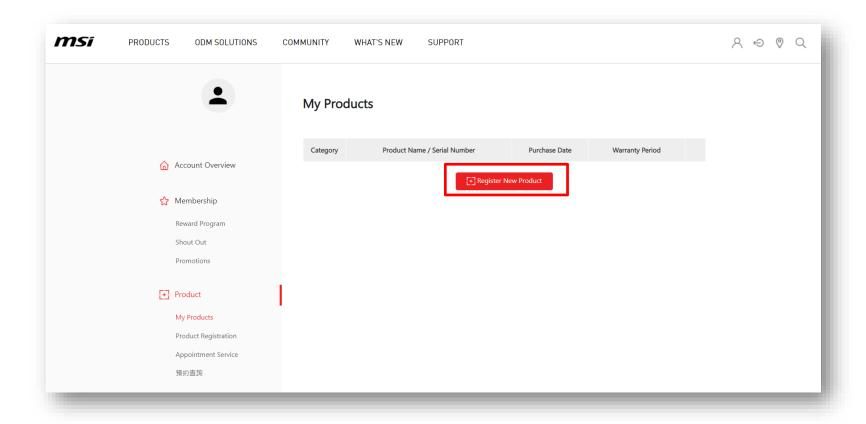
Step 2: Go to The Product Registration Page





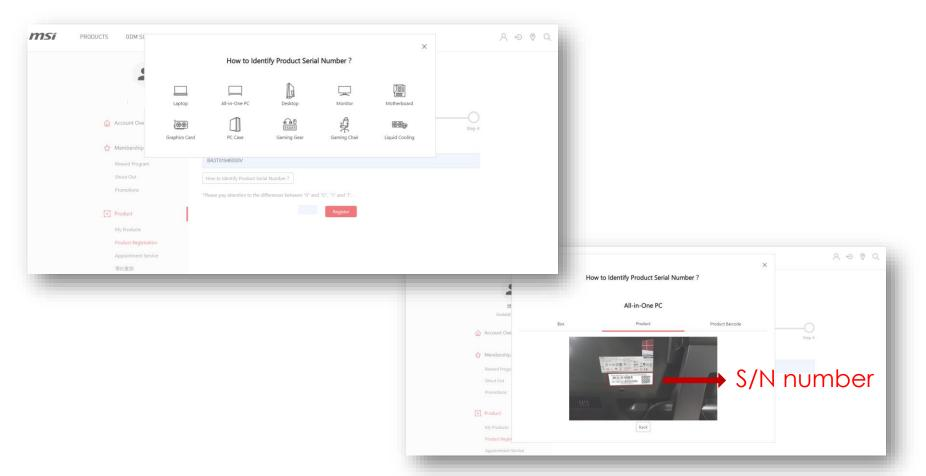
Step 3: Register a New Product





Step 4: Click on the product to learn how to identify the S/N number



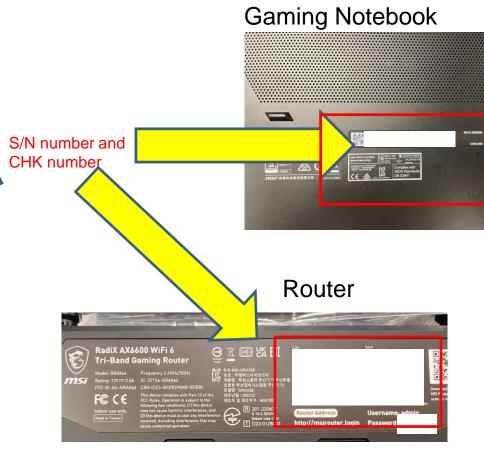


Step 5 : Click on the Product to Learn How to Identify the S/N number and CHK number



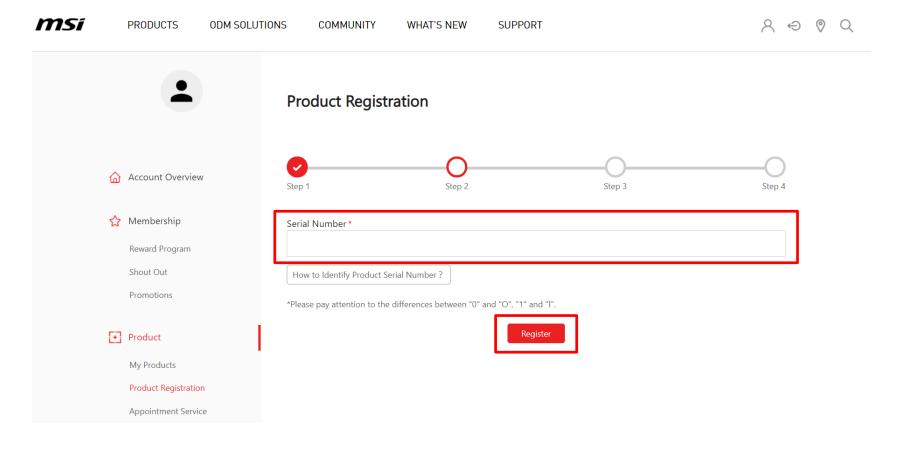
Gaming Monitor





Step 5-1: Fill in S/N number and click Register





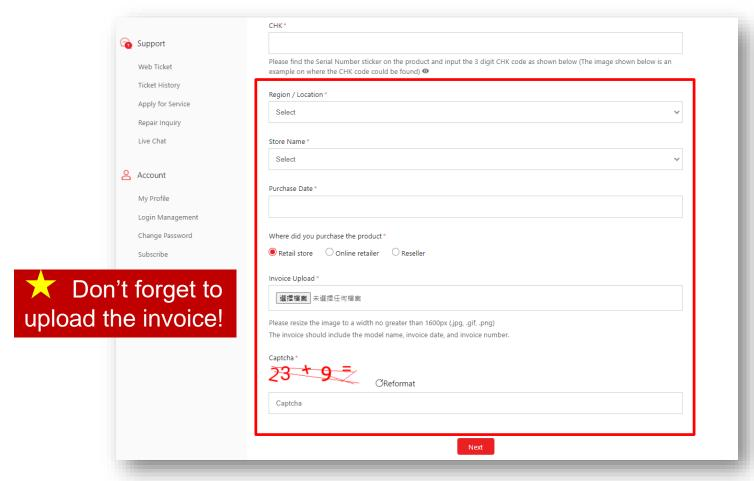
Step 5-2: Fill in CHK number



ODM SOLUTIONS COMMUNITY W	/HAT'S NEW SUPPORT
•	Product Registration
♠ Account Overview	Step 1 Step 2 Step 3 Step 4
Membership Reward Program Shout Out Promotions	Product Type * Product Name *
ProductMy ProductsProduct Registration	Model * Serial Number *
Appointment Service 預約查詢 Support	CHK*
Web Ticket	Please find the Serial Number sticker on the product and input the 3 digit CHK code as shown below (The image shown below is an example on where the CHK code could be found) •

Step 5-3: Complete the product registration form

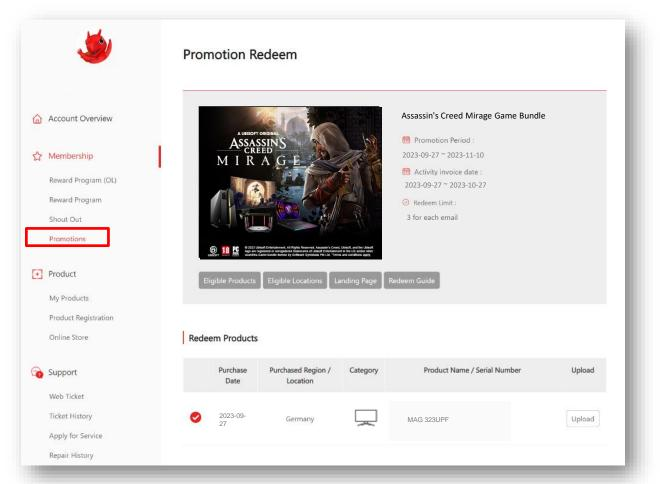






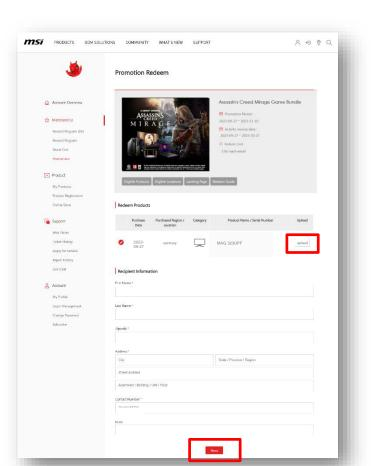
Step 6-1: Go to "Promotions" and Click Redeem





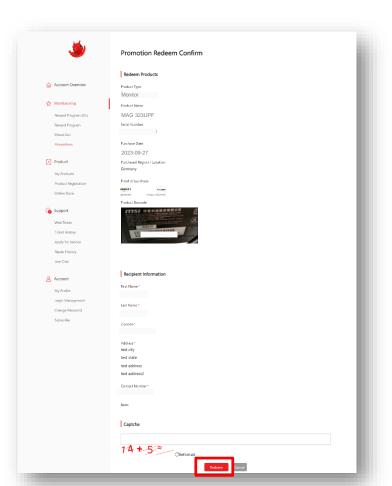
Step 6-2: Upload product S/N photo, fill in the required information and click Next





Step 7-1: Check the information you filled, and click "Redeem"

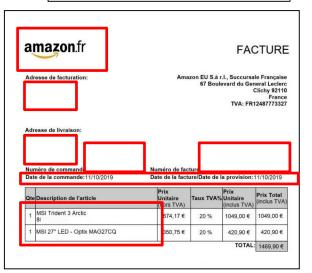




Example of Uploaded Documents







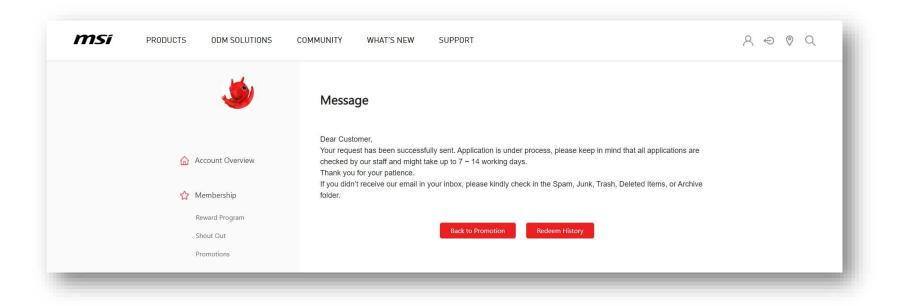
Product S/N



- *Please make sure that you have uploaded 2 items:
- 1. Invoice/Purchase Proof: Channel Name, Purchase Date, and Purchase Model Name
- 2. S/N number on the product, not on the package (shown as in the example above).

Step 7-2: Wait for the feedback from MSI Customer Service



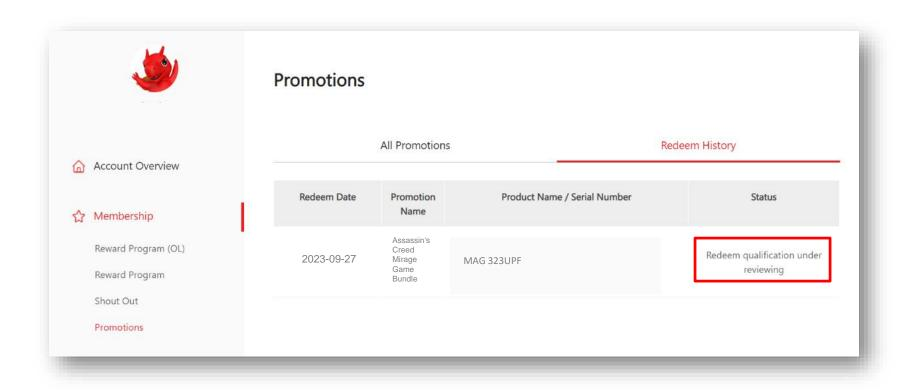


*Please note that all applications may take up to 7 – 14 working days to be verified.



Select "Promotions" to check the review status

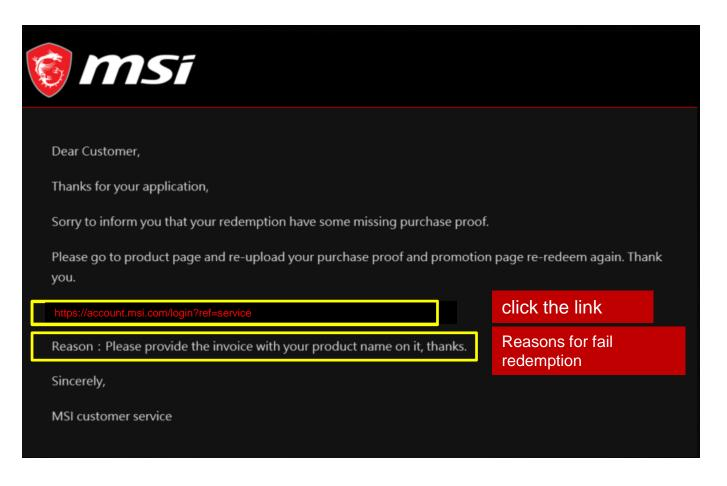






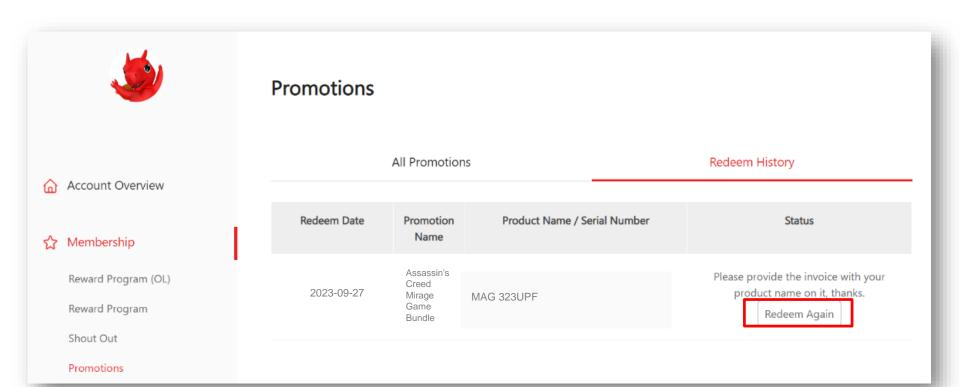
Step1: Check you received the notification in your mailbox





Step 2: Go to "Promotions", and click "Redeem Again" 🦁





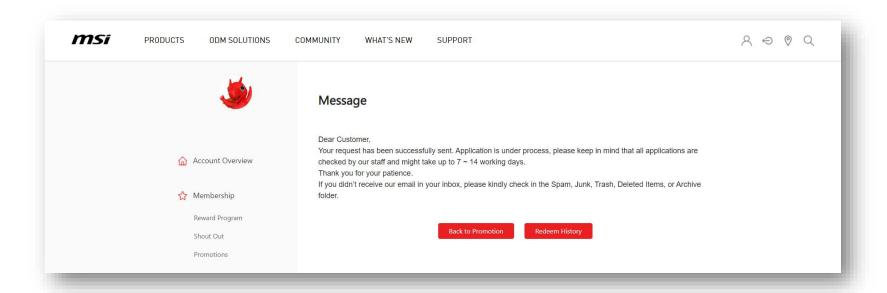
Step 3: Fill in the required information and click "Redeem"



7.SI PRODUCTS ODM SOLI	JTIONS COMMUNITY WHAT'S	NEW SUPPORT		2 €	0 Q				
5	Promotion Redeem A	Promotion Redeem Ask again							
	Redeem Products								
	Purchase Date Purchased Re	egion / Location Category	Product Name / Serial Number	Upload					
☆ Membership	2023-09-27 Ger	many	MAG 323UPF	Upload					
Reward Program (OL) Reward Program					!				
Shout Out	Recipient Information								
Promotions	First Name *								
• Product									
My Products	Last Name *								
Product Registration									
Online Store	Zipcode*								
Support Support	123456								
Web Ticket	Address * test city	test st	ato						
Ticket History	test address, test address2, test addr		ato						
Apply for Service Repair History		0552							
Live Chat	test address2								
Account	Contact Number * 09123456789								
My Profile									
Login Management	Note								
Change Password									
Subscribe	Captcha								
	27 + 5 = OReformat								
		Redeem Can	_						

Re-redeem Complete



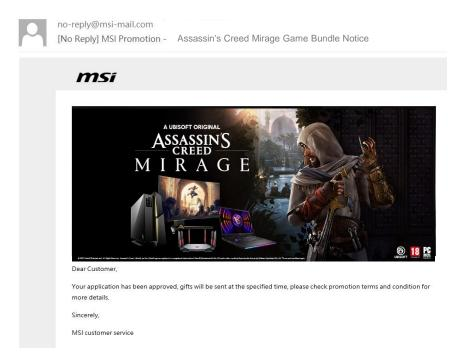




Step 1: Check you success mail

S

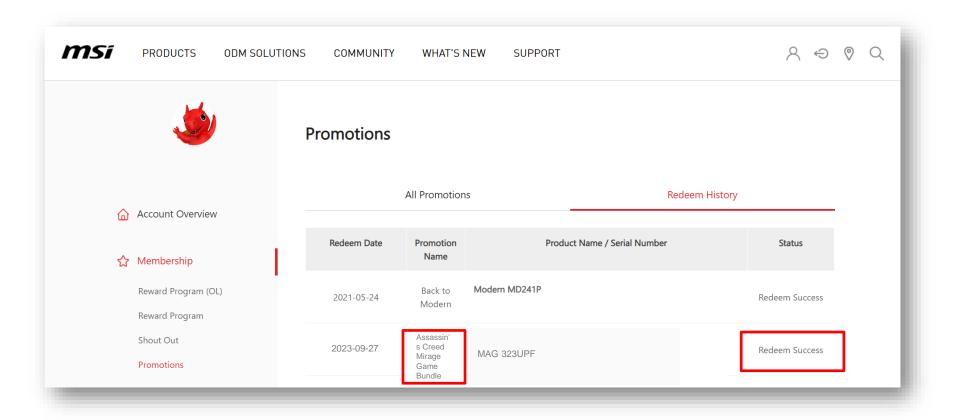
*Digital code - 7 to 14 working days for verification.



Step 2: Check the Status on the Redeem History



*Digital code can find the record on page.

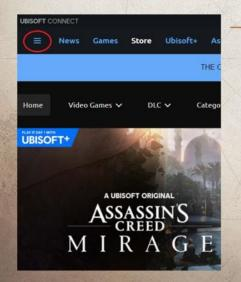


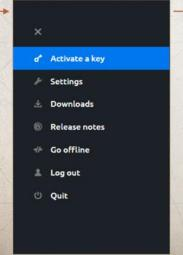


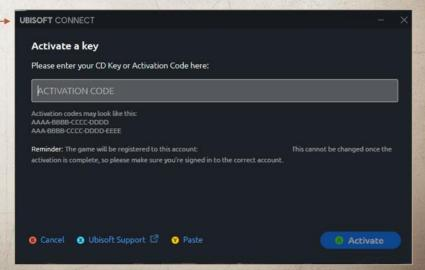
ACCESS THE GAME

STEP 1: Use the provided review code to download the game via Ubi Connect

> Hit the icon in top left corner of your Ubisoft Connect interface and select Activate a Key











FAQs



Why isn't there any related promotion appearing in my member center account?

- 1. Check if your product is eligible.
- 2. Check if your invoice is within the eligible period.
- 3. Ensure that your country of residence is eligible for the promotion.

What should I do if I received an email informing me that my redemption was incomplete?

Please ensure that you have provided the following:

- 1. An invoice or purchase receipt that includes the purchase date, store name, and model purchased.
- 2. A picture of the serial number located on the product itself, not on the packaging.

How long does it take to process my application and when will I receive my gift?

All applications will take:

*Digital code - 7 to 14 working days for verification.

Why have I not received any emails after participating?

If you have not received any emails, please check your spam folder and disable any email filters.



Official Partner















